



Cross-border

Healthcare Intervention Trials

in Ireland Network

## **FUNDED BY CHITIN**

**€8.8M HAS BEEN AWARDED TO**THE CHITIN PARTNERS

THROUGH THIS FUNDING,
REFLECTS IS 1 OF 11
CROSS-BORDER HEALTHCARE
INTERVENTION TRIALS (HITS)
BEING DELIVERED



## **About REFLECTS**

This is a multi-centred randomised controlled trial based throughout Ireland; investigating the use of mirror box therapy (MBT) in upper limb rehabilitation, with a post stroke population (0-3 months)





Service

á Forbairt

kite-tin





#### **Pilot Study**

- Pilot Randomised Controlled Study of n=40 participants (20 Control:20 Intervention) between January 2015-January 2018;
- Participants recruited from Northern Health & Social Care Trust;
- Funding from United Kingdom Occupational Therapy Research Foundation '2014 Research Priority Grant'

#### **Aims**

- To evaluate the feasibility of patient recruitment within an inpatient sub-acute setting;
- To assess the feasibility of delivering MBT as a component of OT treatment in the subacute in-patient population;
- To evaluate the sensitivity of the outcome measures for use in a fully powered trial and conduct a power calculation;
- To conduct a preliminary analysis of the data to identify potential treatment gains within and between the 2 groups;.

### **Findings**

- More sensitive screening for cognitive deficits and poststroke fatigue is required;
- MBT delivery was feasible however, maintaining blinding of the researcher required further consideration;
- Outcome measures were sensitive for use (Turtle et al 2018); 180 participants would be required to support a fullypowered trial;
- Total Satisfaction scores was greater in the Intervention group than in the Control group,



## **Stroke**

Stroke can result in the loss of movement to one side of the body. This can make everyday tasks such as washing, dressing, feeding, walking and household activities more difficult. To help regain movement, the brain needs to relearn how to move the arm and leg.

- Stroke is a major cause of complex disability (Mendis 2013).
- Around half of stroke survivors are left with significant, long-term effects including deficits of the upper limb (Higgens et al 2005), resulting in reduced independence in daily activities (Lang et al 2013).
- Occupational therapists play a vital role in rehabilitation of the upper limb, enabling stroke patients to increase their independence and self-manage their condition (Allied Health Professions Federation 2005, ISWP 2012).

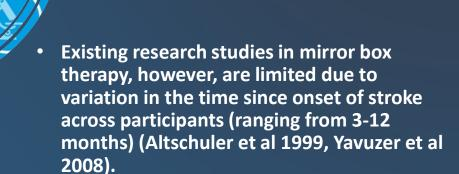
# Mirror Box Therapy

Mirror box therapy is a relatively new intervention in the rehabilitation of upper limb function after stroke.

- It is thought that mirror visual feedback can regenerate neural networks that control limbs and encourage the return of movement (Deconinck et al 2015);
- In mirror therapy, the participant performs activities with their unaffected limb but because of the reflective surface on the box, it appears as though their affected limb is moving.

## Current Research

A Cochrane review by Thieme et al. (2012) on the use of mirror therapy in stroke rehabilitation showed that it may improve movement, completion of daily activities and reduce pain, when used with standard treatment.



 Few studies have included patients in the sub-acute period post stroke (0- 3 months), yet this is the population considered most likely to benefit from this therapy at the early recovery stage.



# AIMS OF THE REFLECTS STUDY

#### THE STUDY PLACES EMPHASIS ON:

- 1) DETERMINING THE UPPER LIMB
  MOVEMENT, FUNCTIONAL, QUALITY OF
  LIFE AND OCCUPATIONAL GAINS
  ACQUIRED THROUGH MIRROR BOX
  THERAPY BETWEEN BASELINE, HOSPITAL
  DISCHARGE AND 12 WEEKS POST
  DISCHARGE;
- 2) EXPLORING THE EFFECT OF TIME,
  TREATMENTS AND PATIENT DIFFERENCES
  ON UPPER LIMB MOVEMENT,
  FUNCTIONAL, QUALITY OF LIFE AND
  OCCUPATIONAL GAINS ACROSS ALL
  MEASUREMENT POINTS.

# The South West Acute Hospital (SWAH)

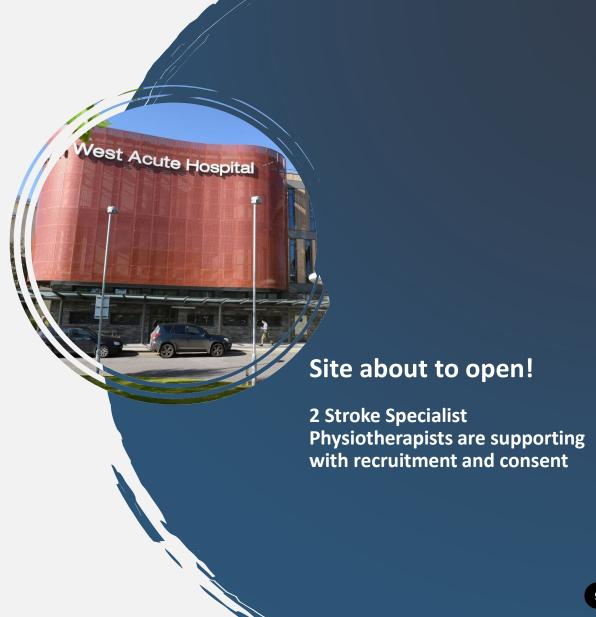
Overall our aim is to recruit 180 participants with 45 from the SWAH

#### Our team:

**Arlene Little** — Clinical Lead Occupational Therapist in SWAH

**Anna Maguire** — Stroke Specialist Occupational Therapist in SWAH

Warren Abercrombie — Research Associate from Ulster University



# **Participants**

We aim to recruit 180 patients to participate in the study.

0-3 months post stroke

**WITH** 

Upper limb deficits

Have a first diagnosis of CVA in the last three months resulting in upper limb motor loss;

Have upper limb therapy designated as a main portion of goal directed treatment programme;

#### Study inclusion and exclusion criteria

To take part in the study, participants must:

- Be 18 years and over;
- Be a newly admitted inpatient of the rehabilitation ward;
- Be able to follow two part spoken or written commands in the English language;
- Be able to perform at least one of the upper limb movements as per the Viatherapy application for post stroke arm recovery;
- Score 35 or below on the Fatigue Severity Scale of the Fatigue Assessment Inventory;
- Score above 19 on the Montreal Cognitive Assessment (MoCA);
- Consent to take part in the study.

# **Study Design**

Participants are randomly allocated to either:



OR

The treatment group

who receive standard care (standard occupational therapy upper limb rehabilitation) who receive standard care alongside mirror box therapy

#### **Control group:**

- Standard occupational therapy consists of 3-5 sessions per week of approximately 45 minutes duration;
- This classic rehabilitation treatment is based upon neurodevelopmental theory using the Bobath approach of postural control and repetitive task training.

#### **Treatment group:**

In addition to the standard occupational therapy treatment outlined above,

- Participants are required to perform two 20-minute sessions of mirror box therapy, five days/week for the duration of their inpatient stay;
- The mirror box therapy programme consists of eight gross and fine motor movements.

### **Outcome Measures**

Are recorded by the researcher at:

- Baseline,
- Every 2 weeks as an in-patient,
- At discharge and
- 12 weeks post discharge.

The researcher is blinded to group allocation.

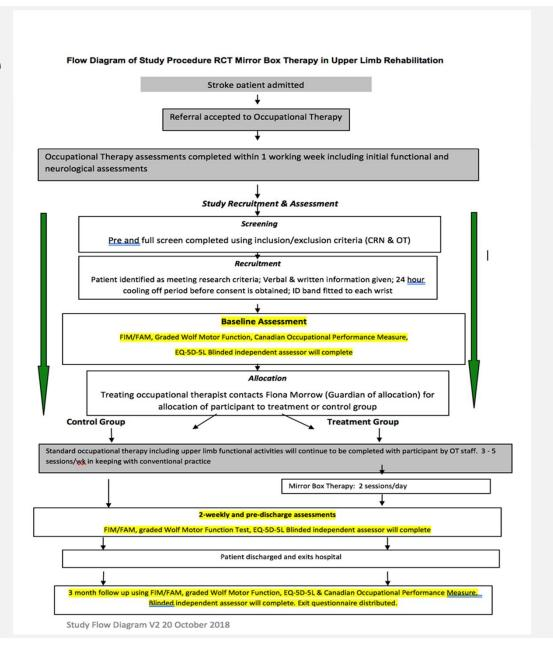
Blinding is a technique, where researchers or participants in a trial, are intentionally kept unaware of which treatment participants have been randomly allocated to.

Blinding is an important part of any trial as it prevents unconscious or conscious bias in the implementation of a clinical trial.

## **Study Procedure**

Flow Diagram





## Follow our progress

On our Twitter account!

@REfLECTS\_Study

Assessing the effectiveness of mirror box therapy (MBT) in upper limb rehabilitation with sub-acute (0-3 months) stroke population.

#HealthInterventionResearch

@REfLECTS\_Study

#### References

Allied Health Professions Federation (2005). The role of allied health professionals in the treatment and management of people with long term conditions. London: Allied Health Professions Federation.

Altschuler EL, Wisdom SB, Stone L, Foster C, Galasko D, Llewellyn DM, Ramachandran VS (1999). Rehabilitation of hemiparesis after stroke with a mirror. Lancet, 353, 2035-2036.

Deconinck FJA, Smorenburg ARP, Benham A, Ledebt A, Feltham MG, Savelsbergh GJP (2015). Reflections on mirror therapy: a systematic review of the effect of mirror visual feedback on the brain. Neurorehabilitation and Neural Repair, 29(4), 349-361.

Intercollegiate Stroke Working Party (ISWP) (2012). National Clinical Guideline for Stroke. 4th ed. London: Royal College Physicians.

Lang CE, Bland MD, Bailey RR, Schaefer SY, Birkenmeier RL (2013). Assessment of upper limb extremity impairment, function and activity after stroke: foundations for clinical decision making. Journal of Hand Therapy, 26(2), 104-115.

Mendis S (2013). Stroke disability and rehabilitation of stroke: World Health Organization perspective. International Journal of Stroke, 8(1), 3-4.

Thieme H, Mehrholz J, Pohl M, Behrens J, Dohle C (2012). Mirror therapy for improving motor function after stroke. Cochrane Database of Systematic Reviews, Issue 3. Art No: CD00849. doi: 10.1002/14651858. CD008449.pub2

Turtle B, Stinson M, Bradbury I, Gallagher N, Porter-Armstrong A. Reliability and agreement of the graded Wolf Motor Function Test. Archives of Physical Medicine and Rehabilitation, in review September 2017.

Yavuzer G, Selies R, Sezer N, Sutbeyaz S, Bussmann JB, Koseoglu F, Atay MB, Stam HJ (2008). Mirror therapy improves hand function in subacute stroke: a randomized controlled trial. Archives of Physical Medicine and Rehabilitation, 89, 393-398.

