Contact Tracing Service

Management Information Update



Issued 22 April 2021

Contact tracing is an important part of the Covid-19 Test, Trace and Protect Strategy¹ in Northern Ireland. Contact tracing involves identifying people who have been in close contact with cases of Covid-19, informing them of this, and providing them with information on the symptoms to be aware of, what to do if symptoms develop and if they need to self-isolate or get tested.

Current data

Weekly data

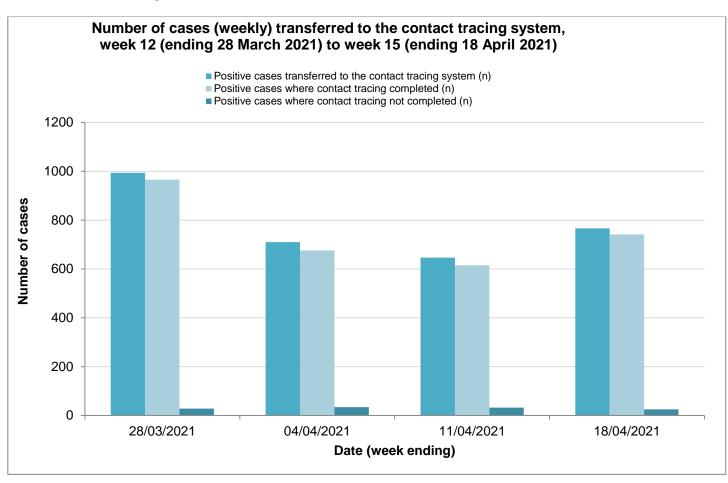
Data as of Sunday 18 April @ 12 midnight	In 7 days up to 18 April 2021
Number of positive cases transferred to the contact tracing system ²	767
Number of positive cases where contact tracing completed	742
Total number of positive cases where contact tracing not completed	25
 Number of incomplete cases sent an SMS advising self-isolation and inviting to digitally self-trace 	20
Number of incomplete cases telephoned at least once	24
Number of contacts identified ³	2633
Number of contacts reached	2616
Number of contacts not reached	17

¹ Department of Health. Covid-19 Test, Trace and Protect Strategy. Belfast: May 2020.

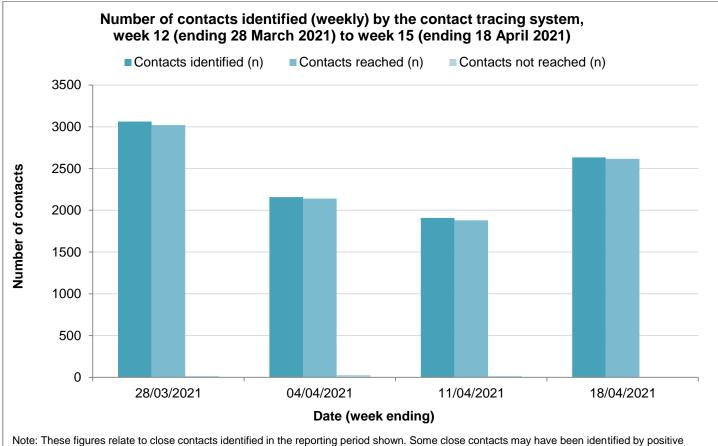
https://www.health-ni.gov.uk/sites/default/files/publications/health/Test-Trace-Protect-Support-Strategy.pdf

CTS aims to deduct duplicates and cases where no contact details are available. Care home residents who test positive are followed up under

separate health protection arrangements and are not included in this information. ³ This does not include staff and patient contacts in a hospital/Trust setting, as these are managed by the relevant Health and Social Care trust. See Note 1 regarding school close / bubble contact data.



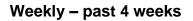
Number of contacts – past 4 weeks

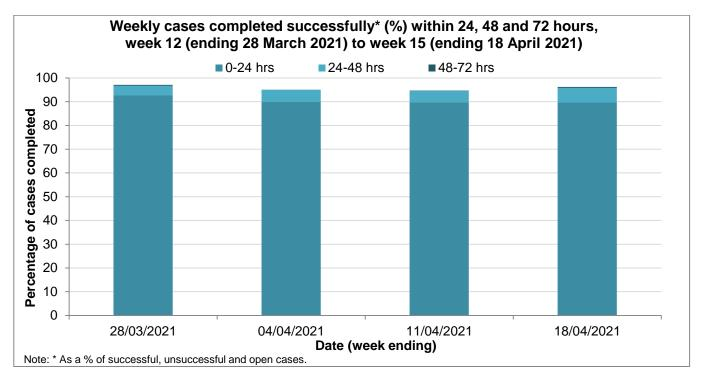


Note: These figures relate to close contacts identified in the reporting period shown. Some close contacts may have been identified by positive cases referred to the contact tracing system prior to the reporting period. Note 1 regarding school close / bubble contact data.

Case completion by time period

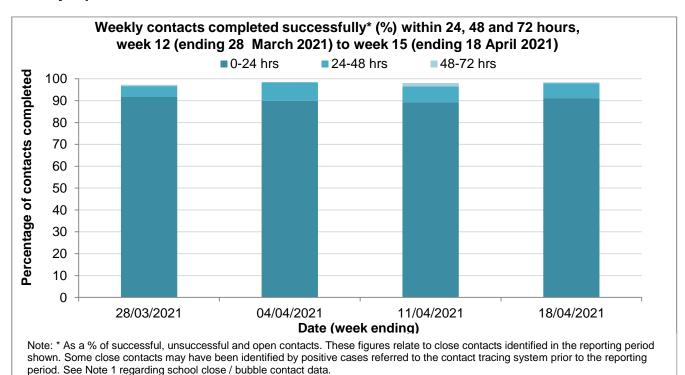
Of the 767 positive cases reported to the contact tracing service between 12 April and 18 April 2021, 90% were reached within 24 hours and 96% were reached within 48 hours.





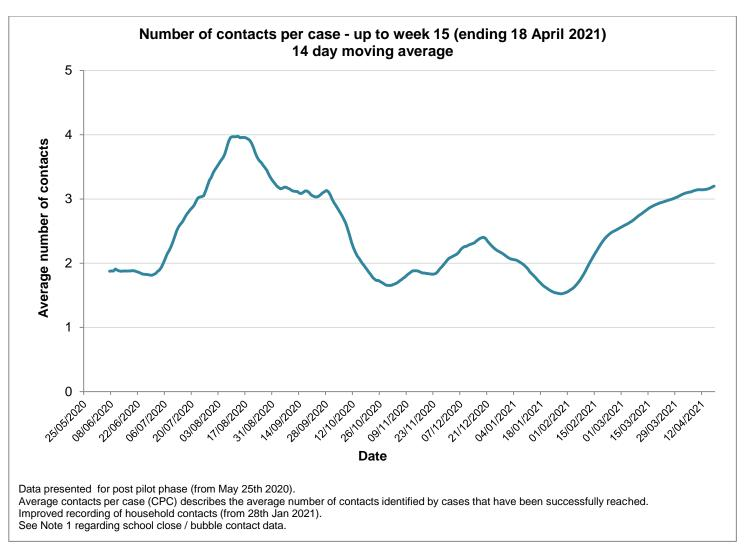
Contact completion by time period

Of the 2,633 contacts identified by the contact tracing service between 12 April and 18 April 2021, 91% were reached within 24 hours of the positive case that identified them being referred to the CTC, with 98% reached within 48 hours.



Weekly - past 4 weeks

Number of contacts per case



Note 1 - Close contact data and timeliness measures

Following identification of an issue around uploading of school close / bubble contact data into the contact tracing system, school close / bubble contact data were excluded from the close contact totals and timeliness measures (contact completed by time measure). This was because there was often a delay in school close / bubble contacts being loaded onto the contact tracing system, which was impacting on the contact completed by time measure. School close / bubble contact data has also been removed from contacts per case data.

School close / bubble contact data has been excluded from the close contact data presented this week and historical data has been updated to reflect this change (school close / bubble contact data added from Feb 22nd 2021). As school close / bubble contacts are provided with public health and self-isolation guidance via their school, rather than the contact tracing service, we have excluded these contacts from the close contacts data in this report. Close contacts outside the school setting, who are followed up by the contact tracing service, remain in the report.

Additional notes:

- Data extracted from contact tracing system at 10am on Wednesday 21st April 2021. SMS sent to contacts from 30th September 2020.
- Digital Self Trace for cases commenced on 9th October 2020.
- These data are management information collected from a live operational system and provide a summary of contact tracer activity.
- Reporting methods and parameters may change over time.
- Should not be compared with other published figures as they will not align.
- New IT systems and data outputs often take some time to bed in. Data should therefore be treated with caution while the system and understanding of the data develops. At this stage, there is a risk of data entry errors or delay, which may require that data are revised and updated in future. The process of finding and removing duplicate records may also need refining, which could result in revisions to the data.