




Use this book to help you walk more.

Step by step for health, fitness and fun!



Your walking book



What is 'Step by step'?

'Step by step' is a fun idea to help you get walking in a group, with a friend or on your own.



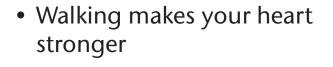
You will use a step counter which will tell you how many steps you have walked over the whole day.



You will write these steps into your Step Diary.

Do you know that walking regularly is good for your health?





• Makes your muscles stronger



• Helps you sleep better



It can also help you to lose weight

• Walking makes you feel happier

 Meeting people can brighten your day and lift your mood that day


How many steps should you take a day?

Wear your step counter all day not just on your walk. Then you will really see your steps build up!

*	**	***	****	****	*****
Below 2,500	2,501 – 4,000	4,001 – 6,000	6,001 – 8,000	8,001 – 10,000	10,000 plus
Good start	Getting better	Doing well	Nearly there	Excellent	Wow
Go for more!	Well done!	Keep going!	Go for it!	Push on!	Keep it up!

Steps	1,000	2,000	3,000	4,000	5,000	7,500	10,000
Miles	0.4	0.9	1.3	1.7	2.1	3.2	4.3
Kilometres	0.7	1.4	2.1	2.7	3.4	5.1	6.9

This chart is for guidance only; it is based on an average step of 2ft 3in/69cm. The information above has been adapted from Paths for All www.pathsforall.org.uk







There are some things you need to think about before you go for a walk

What do I need to take with me on my walk?



• Drink



Suitable clothes



Sensible shoes



• If you are due to take any medication at the time of your walk, remember to take it with you



If it is sunny, you will need to take with you



Sunglasses



• Sun tan lotion



• Hat

If it is raining, you will need to take with you




• Rain Jacket



• Umbrella

If it is cold or snowing, you will need to take with you



Where are you going for your walk?



• Plan your route



• Tell someone where you are going

Follow the Green Cross Code




- Stop
- Look
- Listen

During your walk why don't you...



• Look at the number of steps you have taken on your step counter



• Talk to others in your group during your walk



• Stop to look at the trees and look at how the colours change in the spring, summer, autumn and winter



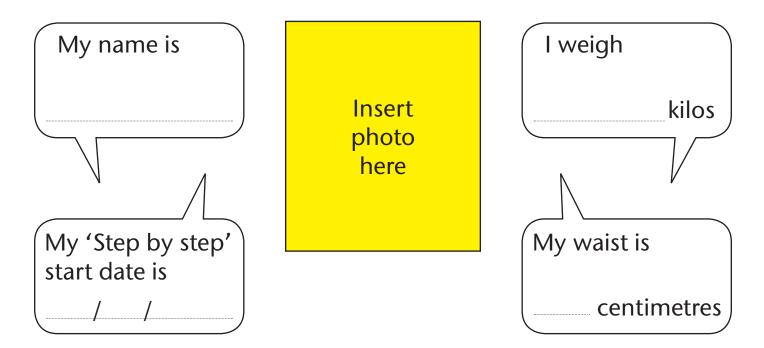
• Look out for different animals along the way



• Have a drink of water when you need to

All about me!

Use this space to record your details at the **start** of the programme. When you have finished 'Step by step' you can see if there are any changes to your weight or the size of your waist.



What other kinds of activities do you do in the week?

Walking	Bowling
Dancing	Shopping
Housework	Football
Cycling	Other, please say below
Gym	
Swimming	

Now it's your turn to get walking...



 Make sure the step counter is on your waistband or clipped to your belt (check if you need to reset it each day)



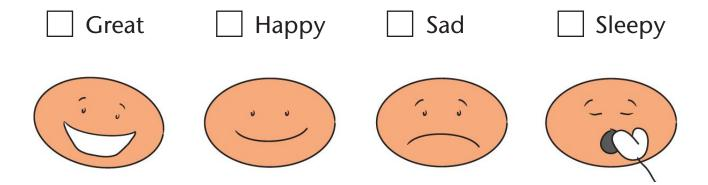
Get other people to walk with you or if it is safe go on your own walks



 Increase your walking a little at a time, enjoy it!

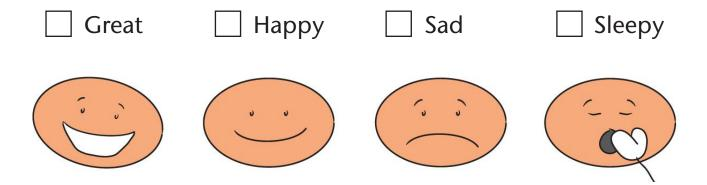
	Monday	Tuesday	Wednesday
Week 1			
	Steps =	Steps =	Steps =
Thursday	Friday	Saturday	Sunday
Steps =	Steps =	Steps =	Steps =

At the end of week 1 I felt:



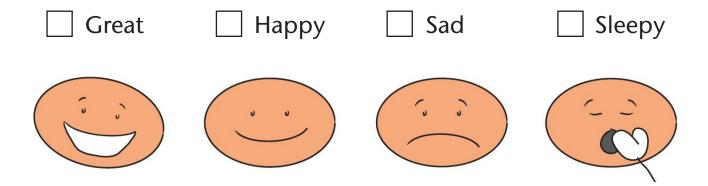
	Monday	Tuesday	Wednesday
Week 2			
	Steps =	Steps =	Steps =
Thursday	Friday	Saturday	Sunday
Steps =	Steps =	Steps =	Steps =

At the end of week 2 I felt:




	Monday	Tuesday	Wednesday
Week 3			
	Steps =	Steps =	Steps =
Thursday	Friday	Saturday	Sunday
Steps =	Steps =	Steps =	Steps =

At the end of week 3 I felt:




	Monday	Tuesday	Wednesday
Week 4			
	Steps =	Steps =	Steps =
Thursday	Friday	Saturday	Sunday
Steps =	Steps =	Steps =	Steps =

At the end of week 4 I felt:



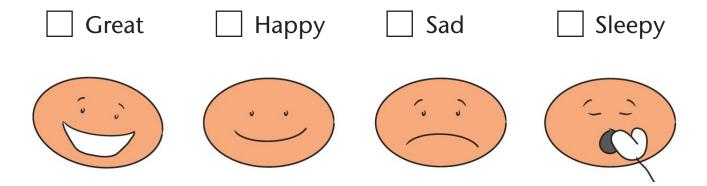
	Monday	Tuesday	Wednesday
Week 5			
	Steps =	Steps =	Steps =
Thursday	Friday	Saturday	Sunday
Steps =	Steps =	Steps =	Steps =

At the end of week 5 I felt:




	Monday	Tuesday	Wednesday
Week 6			
	Steps =	Steps =	Steps =
Thursday	Friday	Saturday	Sunday
Steps =	Steps =	Steps =	Steps =

At the end of week 6 I felt:



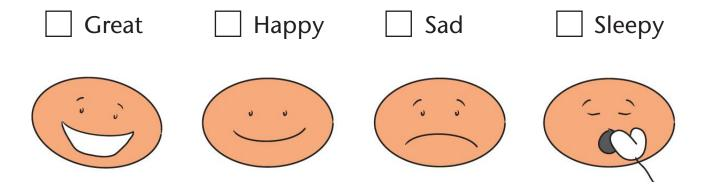
	Monday	Tuesday	Wednesday
Week 7			
	Steps =	Steps =	Steps =
Thursday	Friday	Saturday	Sunday
Steps =	Steps =	Steps =	Steps =

At the end of week 7 I felt:



	Monday	Tuesday	Wednesday
Week 8			
	Steps =	Steps =	Steps =
Thursday	Friday	Saturday	Sunday
Steps =	Steps =	Steps =	Steps =

At the end of week 8 I felt:



Congratulations



You have now finished the 'Step by step' challenge.

Next

Now that you have finished your 'Step by step' challenge, list the changes you have noticed about your health.

Has your weight changed?
Has your waistline changed?
What is good about walking?
Will you continue to walk? (Please circle)
If not, why?
What would help you to walk more?

My big story for 'Step by step'

This is my 'Step by step' walking group

Insert group photo here

The best thing about 'Step by step' is







Acknowledgements

This booklet was originally adapted for use in Northern Ireland by South Eastern Health and Social Care Trust. It has been reproduced with permission from NHS Ayrshire and Arran's Health Promotion team. NHS Ayrshire and Arran adapted the booklet from 'Step To It' produced by the Active Living Coordinator, Dr Jeff Bartley MCSP Dip RG&RT with support from his Community Health Team Colleagues, NHS North Lancashire.

For information about NHS Ayrshire and Arran's resource please contact the Health Information and Resource Services, Afton House, Ailsa Hospital Campus, Ayr KA6 6AB Telephone: 01292 885 927.

More general information about walking in Northern Ireland can be found at www.walkinginyourcommunity.com or www.walkni.com

Your notes



Public Health Agency

12-22 Linenhall Street, Belfast BT2 8BS. Tel: 0300 555 0114 (local rate). www.publichealth.hscni.net

