

Respiratory Outbreak Notifications in Care Homes in Northern Ireland, 2011–15

Christopher Nugent

Background

- Respiratory infections cause significant morbidity and mortality in elderly populations
- Care homes are; staffed facilities providing housing, meals, and support to individuals with particular needs
- Care home outbreaks cause substantial workload for PHA, care home and primary care staff
- Prompt investigation and implementation of outbreak control measures is essential to limit impact

Aims

- 1. To describe the epidemiology, virology and clinical characteristics of respiratory outbreaks in care homes during 4 flu seasons
- 2. To identify factors that could be used at time of notification to predict which outbreaks are more likely to be caused by influenza

Methods

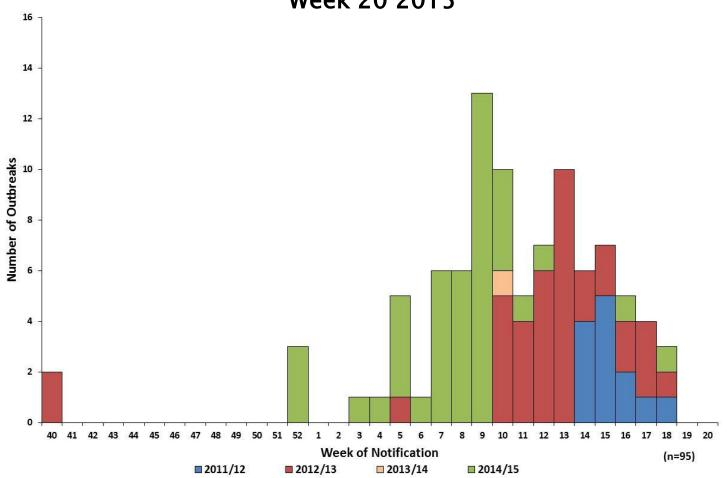
- Retrospective, descriptive study covering 4 influenza seasons (October 2011 – May 2015)
- Data collected routinely throughout the influenza season (October-May)
- Data extracted from HP Zone (clinical management database) and a local routine respiratory outbreak surveillance database
- Virological information routinely reported to PHA from the Regional Virology Lab

Data Analysis

- Epidemiological, virological and clinical characteristics were described
- Influenza Positive v Negative outbreaks compared to ascertain potential predictors of influenza positivity (t-tests and chi-squared tests)
- All data analysed using STATA v11

Results

Weekly trend of number of respiratory-related outbreaks, Week 40 2011 - Week 20 2015

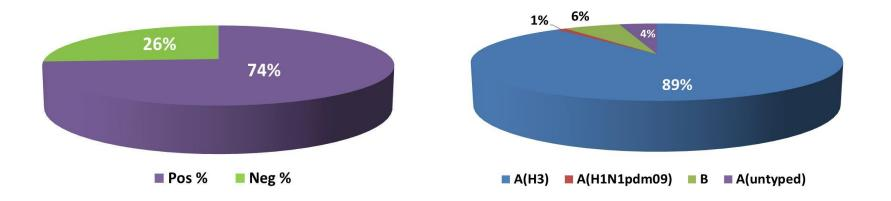


Results - Clinical Characteristics

Clinical Characteristics	2011/12 – 2014/15	
No. outbreaks with information on case numbers	84	(88%)
Mean no. ill at notification	8.9	(2-23)
Mean no. ill overall	11.3	(3-27)
Mean Attack Rate	29%	(7-82%)
No. outbreaks with information on hospitalised & deaths	83	(87%)
Mean no. hospitalisations	1.6	(0-6)
Mean Hospitalisation Rate	17%	(0-75%)
Mean no. deaths	0.3	(0-3)
Mean Case Fatality Rate (CFR)	2%	(0-25%)

Flu Vaccine Uptake	2011/12 - 2014/15	
No. reporting Residents Vaccinated	74/95	
No. reporting Staff Vaccinated	12/95	
Residents Vaccine Uptake	86%	
Staff Vaccine Uptake	14%	

Results - Virology



• Half of those testing negative for flu A or B (11/22) were positive for another organism eg: Rhinovirus, RSV, Metapneumovirus

Results - Predicting Flu Positivity


Outhweek Characteristics	Test Result		D luc
Outbreak Characteristics	Outbreak Characteristics Flu Positive Flu Negati	Flu Negative	P-value
No. with information available	67	22	
Mean no. Cases	9.3	8.6	0.57
Mean Hospitalised Rate	11%	10%	0.77
Mean Case Fatality Rate	7%	5%	0.61
% of outbreaks that have any case with pyrexia	94% (34/36)	71% (5/7)	0.06
% occurring where other outbreaks in LCG area in 7 days previous (n=92)	41% (29/70)	36% (8/22)	0.56
Mean time (days) between onset of first case and notification	5.4	7.0	0.15
% occurring during flu activity season (n=92)	89% (62/70)	73% (16/22)	0.07
Mean % residents receiving seasonal vaccination (n=74)	86% (0-100%)	88% (52-100%)	0.78

Key Findings

- Respiratory outbreaks in Care homes are responsible for a significant burden of morbidity and mortality
- Average of 11.3 cases notified, 1.6 cases hospitalised and 0.3 cases deceased per outbreak
- Average number of cases at time of notification to PHA is higher than the recommended guidance (of 2 cases within 72 hours)
- Difficult to predict influenza outbreaks with just outbreak and clinical characteristics alone
- Influenza vaccination for both residents and staff should continue to be encouraged as an effective preventative measure for influenza

Cost Implications for HSCNI

- Cost of hospitalisations
- Cost of public health action
- Cost to primary care
- Cost to care home



So what can we do?

- Education of care home staff in recognising, reporting and managing respiratory outbreaks
- Encourage staff uptake of flu vaccine to ensure total protection in care homes
- Prompt lab testing of samples to ascertain flu positivity
- Timely control measures, eg; prescription of antivirals, closure of home to visitors and terminal cleaning

Thank you for Listening

Acknowledgements

- Dr Naomh Gallagher- Public Health Agency NI
- Dr Jillian Johnston- Public Health Agency NI
- Hilda Crookshanks- Public Health Agency NI
- Dr Neil Irvine- Public Health Agency NI
- Dr Mary Dallat Public Health Agency NI
- Care Home, GP and PHA Duty Room Staff for their work throughout the season in managing these outbreaks

